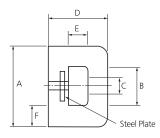
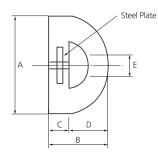
# D & DA Type Fender

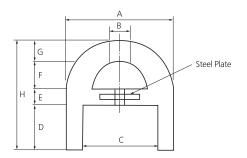
## I Drawing I



## I Drawing I



## I Drawing I



### I Dimension I

	Unit:mm						
Size	А	В	С	D	E	F	
YD 50×100	100	70	Ø30	50	15	17.5	

Above detail dimension of components can be changed depending on owner specification and local environment condition.

• Detail dimension will be guided by our drawing and specification.

#### I Dimension I

Notes

Notes

Un						
Size	A	В	С	D	E	
YD 50×70	70	50	15	35	Ø30	
YD 80×150	150	80	25	55	Ø60	

Above detail dimension of components can be changed depending on owner specification and local environment condition.

 $\cdot$  Detail dimension will be guided by our drawing and specification.

#### I Dimension I

2	Unit							it∶mm	
	Size	A	В	С	D	E	F	G	Н
	YDA 150-1	150	Ф60	100	65	20	30	35	150
	YDA 150-2	150	Ф60	100	50	35	30	35	150
	YDA 200	200	Ф60	150	90	30	40	40	200

Notes • Above detail dimension of components can be changed depending on owner specification and local environment condition.

